## PRODUCT OVERVIEW



WebRelay™ provides reliable remote relay control and discrete signal monitoring over any IP network.

WebRelay can be used in countless applications, including pump and motor control, security lock systems, remote reboot, and lighting control.

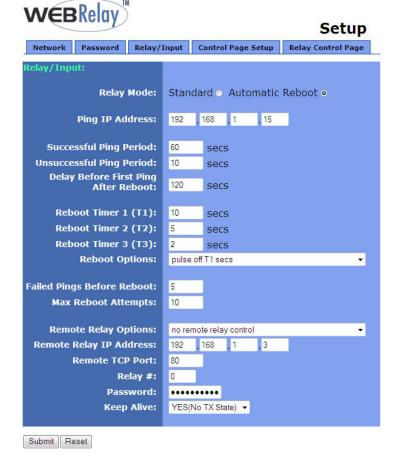
WebRelay's powerful and flexible design make imagination its only limit.

In addition to its built-in relay, WebRelay has an optically-isolated input that can be used to monitor the state of devices, control the relay, or control a remote relay somewhere else on the network.

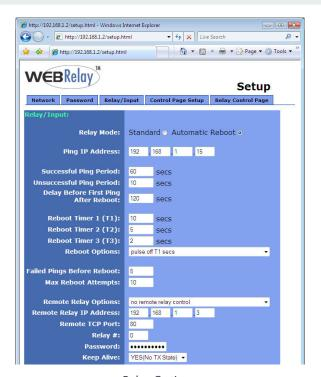
This feature is useful to extend the output of a PLC to another building, or to allow a switch or sensor to control a device at a distant location.

# Features:

- No programming required.
- Full control using a standard web browser or textbased XML messages.
- Can operate as a Modbus TCP/IP slave.
- Password protected.
- 12-Amp relay contacts.
- On/Off and Pulse modes.
- Optically-isolated input can be used for:
- Monitoring
- · Relay control
- · Remote relay control (Peer to Peer)
- Automatic Reboot controller mode for remote reboot of computers and network devices.
- Selectable TCP ports.
- Two removable terminal connectors included.
- Rugged DIN-Rail/wall mountable enclosure.
- Two power supply options available:
  - o 9-28 VDC
  - o Power-Over-Ethernet (802.3af) or 9-28VDC







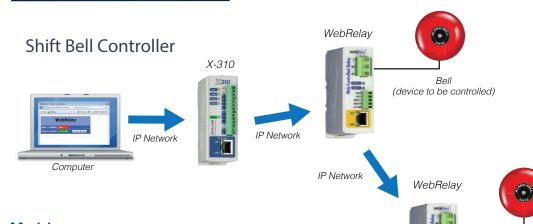
**Relay Options** 



# Single Relay & Input Module

One Optically-Isolated Input, One Relay, Manual/Automatic Reboot Modes

## **APPLICATIONS & SPECS**



# **Additional Applications**

- ✓ Remote Reboot
- ✓ Pump Control
- Motor Control
- ✓ Remote Relay
- √ Remote PLC Control
- √ Home Automation
- ✓ Industrial Automation

(device to be controlled)

✓ More...

## Mod∈ls:

- Current: X-WR-1R12-1I-I, X-WR-1R12-1I-E
- Obsolete: X-WR-1R12-1I5-I, X-WR-1R12-1I24-I, X-WR-1R12-1I5-E (replaced with current models)

## Power Requirements

- Voltage:
- o X-WR-1R12-1I-I: 9-28VDC
- X-WR-1R12-1I-E: POE and/or 9-28VDC
- o X-WR-1R12-1I5-I: 9-28VDC
- o X-WR-1R12-1I24-I: 9-28VDC
- X-WR-1R12-1I5-E: POE Class 1 (0.44 to 3.84 Watt) or 5V±5%
- Current: 313 mA Max

#### Relays

- Number of Relays: 1
- Max Voltage: 240VAC, 30VDC
- Max Current: 12A
- Contact Type: SPDT (Form 1C)
- Load Type: General Purpose
- Contact Resistance: < 30 milliohms initial
- Contact Material: AgSnO2
- Electrical Life: 100K cycles (Typical)
- Mechanical Life: 10M cycles (Typical)
- Environmental Rating: Over voltage Category II, Pollution Degree 2
- Relay Modes: ON/OFF or Pulsed
- Pulse Timer Duration: 0.1 to 86,400 Seconds (1-day)

## **Digital Inputs**

- Number of Inputs: 1
- Type: Optically-Isolated
- Voltage Range:
- o X-WR-1R12-1I-I: 4-26 VDC
- o X-WR-1R12-1I-E: 4-26 VDC
- o X-WR-1R12-1I5-I: 4-12VDC
- o X-WR-1R12-1I24-I: 11-26VDC
- o X-WR-1R12-1I5-E: 4-12VDC
- Current:
- ° X-WR-1R12-1I-I: 950uA @ 4V, 8.5mA @ 26V
- ° X-WR-1R12-1I-E: 950uA @ 4V, 8.5mA @ 26V

- ° X-WR-1R12-1I5-I: 4mA @ 4V, 16mA @ 12V
- ° X-WR-1R12-1I24-I: 3.2mA @ 11V, 8.2mA @ 26V
- ° X-WR-1R12-1I5-E: 4mA @ 4V, 16mA @ 12V
- Minimum Hold Time: 25mS
- Input Isolation: 1500Vrms
- Input Functions: Monitor, Local Relay Control, Remote Relay Control

#### **Network**

- **Type:** 10/100 Base-T Ethernet Port
- Setup: Static IP address assignment. TCP port selectable

#### **Connectors**

- Power/Input: 5-Position Removable
- Relays/Inputs: 3-Position Removable
- Network: 8-pin RJ-45

## **LED Indicators**

- Number of LEDs: 4
- Digital input voltage applied
- Relay coil energized
- Network linked
- Network activity

#### Physical

- Operating Temperature: -40°F to 150°F (-40°C to 65.5°C)
- Size:
- ° 1.41in (35.7mm) wide
- o 3.88in (98.5mm) tall
- ° 3.1in (78mm) deep (not including connector)
- Weight: 5 oz (142 grams)
- Enclosure Material: Lexan 940 Polycarbonate Plastic
- Enclosure Flame Rating: UL94 V0

### **Protocols**

Bell

(device to be controlled)

HTTP, XML, Modbus TCP/IP

WebRelay

## Logging

- Log File Size: 512K (max 28,829 logs)
- Storage: Nonvolatile Flash
- Buffer Architecture: Circular Buffer
- Log data can be periodically read and stored on a computer

## Advanced Features

- BASIC interpreter
- Remote services Avoid most firewall issues with outbound connection to Web Services

#### Password Settings

- Password protection on setup page: Yes
- Password protection on control page: Optional
- Password Encoding: Base 64
- Max Password Length: 10 Characters

#### Electromagnetic Compliance

- · IEC CISPR 22, CISPR 24
- EU EN55024, EN55022
- FCC 47CFR15 (-I Models class B, -E POE Model Class A)

# Product Safety Compliance

 UL 61010-1 (Electrical Equipment for Measurement, Control, and Laboratory Use) - Models: X-WR-1R12-1I-I and X-WR-1R12-1I-E





Phone: 1-435-750-5999